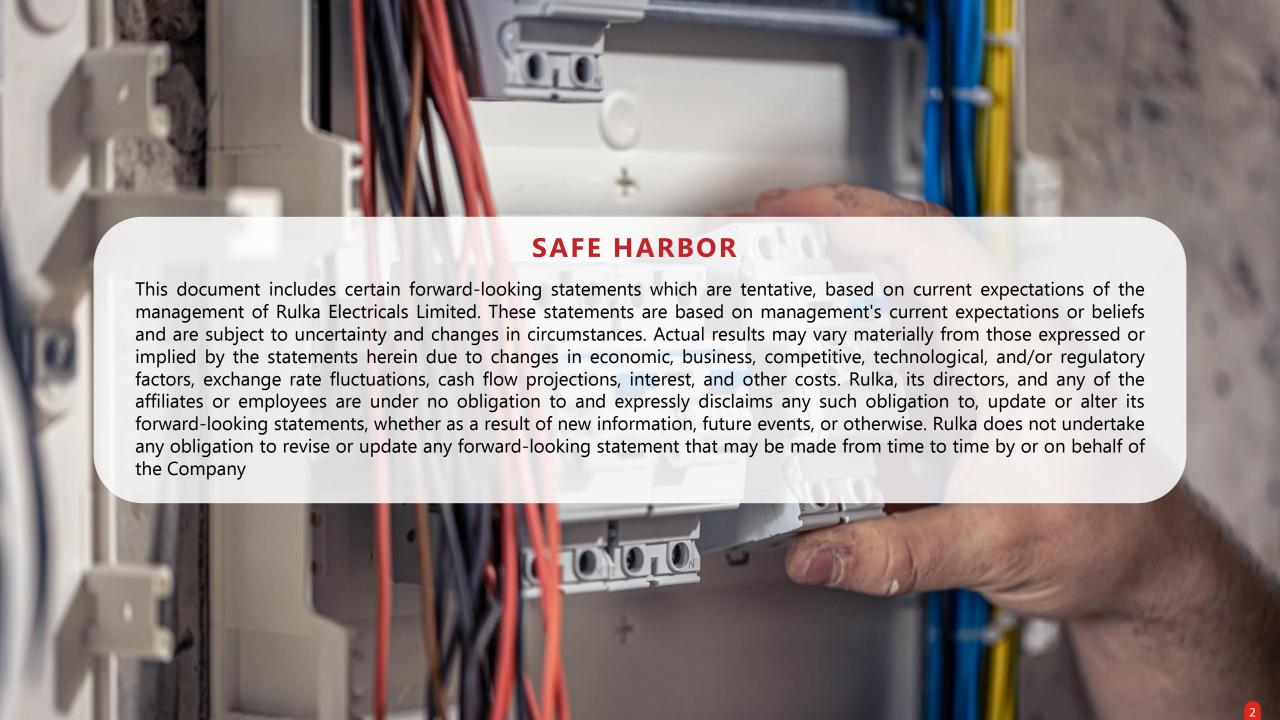




Rulka Electricals Limited

INVESTOR PRESENTATION

MAY 2025





MANAGEMENT COMMENTARY



Mr. Nitin Aher, Whole Time Director



Mr. Nitin Aher *Whole Time Director*

" During FY 2024-25 we undertook important structural changes that were essential for sustaining future growth.

While we experienced some **spillover losses from legacy civil projects**, these are now largely behind us. More importantly, we made deliberate investments in our organizational capacity, **establishing a new rental office in Mumbai and expanding our workforce by 40%.** These moves, though they temporarily impacted our bottom line, were **necessary steps to strengthen our operational backbone and scale delivery capabilities.**

Looking ahead to FY26, our strategic priorities include cost optimization through streamlined procurement and automation, expansion into renewable energy and smart infrastructure, strengthening our financial position via debt restructuring and working capital optimization, and broadening our geographic footprint and client base to capture high-value projects across new states. These focused initiatives will enable us to drive sustainable growth and create long-term value for our stakeholders."





EVOLVING THROUGH CONSISTENT MILESTONES

2013-14

- Incorporated as a Private Limited Company
- Set up to cater to the growing demand for high-quality electrical services in different sectors and regions

2015-16

- Secured its first Turnkey contract for different kinds of Electrical and associated work
- Expanded to different states and started to undertake small-scale commercial, retails and warehousing projects for few major brands

2017-18

- Acquired License from the Government of Maharashtra to carry out Electrical Works.
- Started to focus on height works in Warehousing and Industrial electrical works to build a competitive advantage
- Secured its first order above Rs.1 crore Electrical & Associated Works for hazardous types of chemical storage warehouse

2018-19

Expanded its services to include security systems, including CCTV surveillance, Fire Alarm, Access Controls, PA systems and the setting up of an inhouse safety department.

2020-21

- Received the QMS ISO 9001:2015 Certification helped secure projects for electrification of large Retail Stores and industrial plants and enabled participation in common infra projects.
- Received its largest order for a premium industrial and logistics park in Bhiwandi of ~Rs.8 crore, covering an area of approximately 100 acres.
- Invested in a multi-floor storage facility at a prime location in Mumbai
- Successfully increased footprint in Pune

2021-22

- Set up an office in New Delhi to cater to expanding the footprint in Northern India.
- Registered with a PWD license in Class "A" from the Government of Maharashtra.

2022-23

- Forayed into offering services for solar systems.
- Received an order for Solar Work of 450 KW capacity in Bhiwandi from our existing client
- Vertical integration into Fire Fighting Works to reduce reliance on external suppliers and contractors.

2023-24

- Converted to a public limited company, Rulka Electricals Ltd
- Initiated IPO listing with NSE Emerge.
- Started bidding & empanelment in various Govt. organization



OVERVIEW



12+

Years Since Inception



146

Employees on Roll



53.6%

Revenue CAGR in Past 3 Years



133

Projects Under Execution



17

States Serviced



100%

Revenue from Turnkey Projects



OFFERINGS



Electrical Contracting Services

- Retail & Commercial Electrical & Data Works.
- Electrical Turnkey Projects (Commercial and Industrial)
- DG Installation Testing & Commencing
- Transformer Installation Testing & Commencing
- 2 / 4 Pole Structure Supply & Installations

Commercial Electrical Services

- Execution of Retail & Commercial Electrical & Data Works
- Retail & Commercial Electrical & Data Maintenance with costeffective solutions.

Data and Voice Cabling Installation Services

- Data & Voice Cabling with trunking or piping.
- Data Rack Supply & Installations
- Voice Krone Box Fixing & Punching
- · Establishment of Epax Systems.
- Patch Panel & I/O. Terminations



Industrial and Commercial Installations of:

- Fire Alarms
- Sprinkler Systems
- Fire Extinguishers
- Fire Suppression Systems.
- Fire Hydrants
- Fire Hose Reels
- Fire Safety Signage
- Fire Safety Plans
- Maintenance and Inspections
- Regulatory Compliance

Security Systems

Public Address Systems

Access Control Systems

CCTV Systems Services

IT & Networking Services

Audio Video Systems Services

Solar Systems



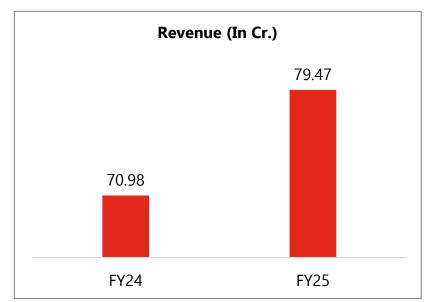
PERFORMANCE HIGHLIGHTS

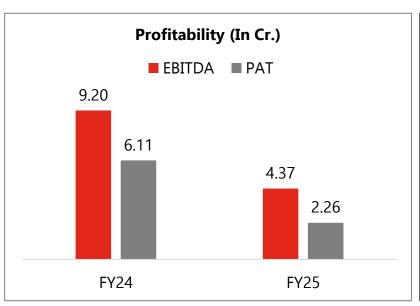
- o Order book reached ₹68.40 crore from H1 FY25 and it grew to ₹93.98 crore in H2 FY25, with total FY25 orders at ₹ 163.28 crore, with the pending orders to be completed by FY'26.
- Expanded client base and secured orders across key states in India during FY 2024-25, including Tamil Nadu, Uttar Pradesh, Madhya Pradesh, Haryana, Gujarat, Andhra Pradesh and Telangana, with an eye on warehousing and retail sector.
- o Achieved strong revenue growth across key business segments during FY 2024-25 Electrical Works revenue increased from ₹48.85 crore to ₹58.19 crore and Firefighting Systems' revenue increased from ₹14.84 crore to ₹21.56 crore.
- Despite maintaining growth momentum in FY25, Rulka Electricals Limited faced significant margin pressure due to rising input costs, higher labor expenses, increased compliance costs and non-scalable overheads while executing large-scale projects.

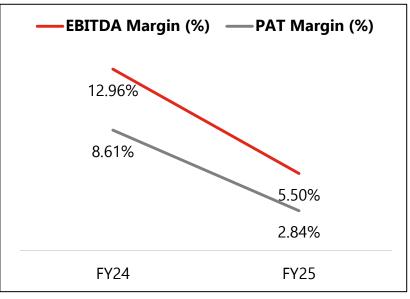




FINANCIAL PERFORMANCE (YoY)







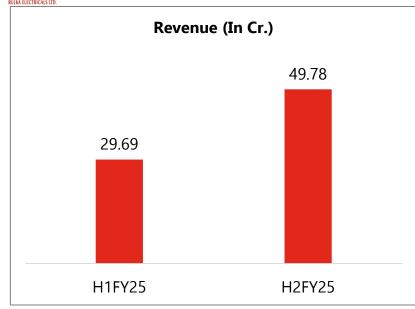
Revenue

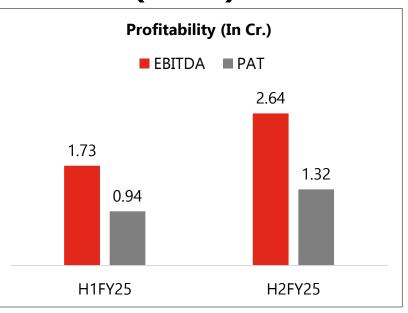
EBITDA

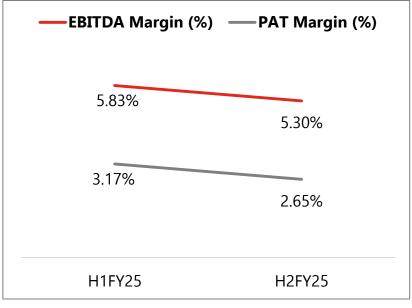
PAT

(RE)

FINANCIAL PERFORMANCE (HoH)







Revenue

EBITDA

PAT









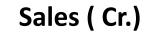
® PROFIT AND LOSS STATEMENT

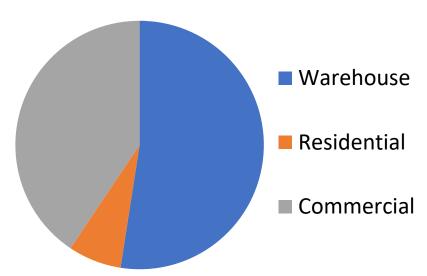
Particulars (In Lakhs)	H2FY25	H1FY25	H2FY24	FY25	FY24	HOH Growth%	YOY Growth%
Total Revenue	4969.33	2984.49	3484.38	7953.82	7128.92	67%	12%
Total Expenses	4512.89	2679.5	2481.21	7192.39	5373.27		
EBITDA	264.33	172.69	541.44	437.02	919.84	53%	-52%
EBITDA %	5.32	5.79	15.54	11.11	12.90		
Finance Costs	54.99	31.36	43.38	86.35	68.89		
Depreciation and amortization Expenses	17.23	9.02	7.47	26.25	15.14		
Profit before prior-Period items and tax	192.11	132.31	461.73	324.42	835.81		
prior - Period items	0	0	0	0	0		
PBT	192.11	132.31	490.59	324.42	835.81	45%	-61%
Tax Expenses	60.31	38.55	118.66	98.86	224.74		
PAT	131.8	93.76	371.93	225.56	611.07	41%	-63%
PAT %	2.65	3.14	10.67	5.79	8.57		
EPS	3.19	2.27	10.91	5.46	17.99		



SEGMENT WISE REVENUE (FY'25)

Warehouse	Residential	Commercial	Total
IN 41.6Cr	INR 5.5Cr.	INR 32.2Cr.	INR 79.4 Cr.







STRATEGIC ROADMAP FOR GROWTH

Optimal Utilisation of Resources

Consistent focus on investing in the future - develop customized systems and processes to ensure effective management control

Improve operational efficiencies

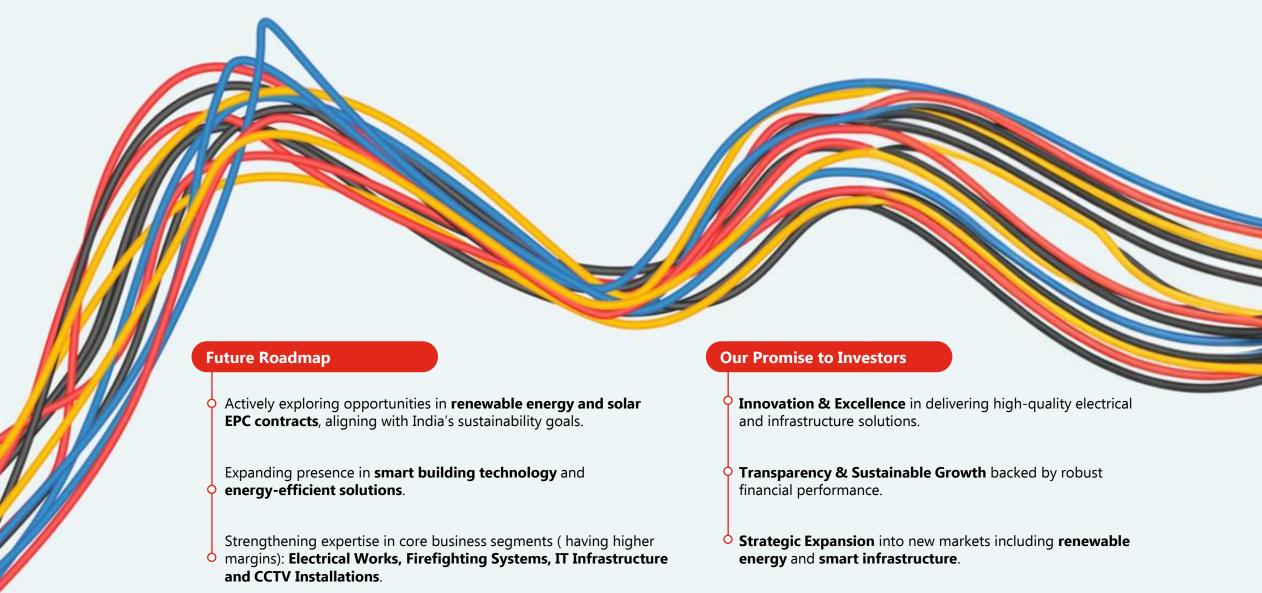
Eye on the margin
To leverage technology and
analytics to further deepen cost
reduction without hampering
the execution quality

Leverage Relationships

Focus on upskilling talent
Ride on customer goodwill to
extend to newer geographies
and sectors
while capitalising on the India
opportunity



STRATEGIC VISION & INVESTOR PROMISE



FY26 ACTION PLAN: GROWTH & OPTIMIZATION



Expand into new states beyond current markets, focus on high-value industrial and commercial projects and deepen relationships with both government and private sector clients.



Target solar EPC contracts to align with India's clean energy goals, develop smart building technologies for energy efficiency and build strategic partnerships with sustainability-driven enterprises.



Undertake debt restructuring to improve liquidity, optimize working capital management for better cash flow and enhance investor engagement to reinforce market confidence post-IPO.



04

Expand into new states beyond current markets, focus on high-value industrial and commercial projects and deepen relationships with both government and private

sector clients.

Cost Optimization & Efficiency

Expansion into Renewable Energy & Smart Infrastructure

Strengthening Financial Position:

Geographic Expansion & Client Diversification



14



OUR TEAM: POWERING PROGRESS









- We are an employee centric company. Their passion and commitment drives our success.
- Through frequent training and development programs, we empower them to excel.
- Their collaborative spirit, dedication and expertise are the HALLMARKS of our team's excellence





HSE Achievement Project – One Million Safe Hours with No Loss Time - Kothur Logistics Park Project - **2023**



Outstanding
Performance in Safety
and Quality at Indospace
Chakan Project - **2023**



Outstanding Contribution to QHSE at Indospace Chakan Project - **2023**



Momento of appreciation from NY Cinema - **2024**



In appreciation with the Outstanding Service at DCB Group of Warehouse, Chennai - **2024**



Certificate of Appreciation at WOLP Bhiwandi Project with No Loss Time Accident - **2022**



Certificate of Appreciation in the S200 Warehouse Project of LP Logiscience LLP, Bhiwandi - **2023**



Award of Excellent Performance in EHS at Power of One Logistic Parks Pvt. Ltd. - **2024**



Certificate of Appreciation
– Ascendas - **2024**



Certificate of Appreciation on successful completion of Welspun Bhiwandi Project - **2023**



Clientele









































































